

### **ANNUAL REPORT** 2018

We enable people and organisations to work, live and thrive in new places around the world. **We make it easy** 

## **TODAY'S AGENDA**



Full Year Highlights	03
Q4 Highlights	06
Market Trends (Europe, Asia, Americas)	08
Key financial figures	12
Strategy Update	17
Q&A Session	20



#### Disclaimer

The outlook for 2018 reflects management's expectations of future events and must be viewed in the context of the business environments and currency markets, which may cause actual results to deviate materially from those projected by Santa Fe Group A/S.



Martin Thaysen Group CEO



Christian Møller Laursen Group CFO

# HIGHLIGHTS

#### Today 15:22

#### Dear Aldo,

Congratulations on your new assignment in **South Africa**. We are here to assist you throughout your relocation journey, in accordance with your **employer's policy**. We'll be in touch shortly to talk you through the process.

Wai Leong Global Mobility Consultant

## **BATTLING THE DOWNTURN**



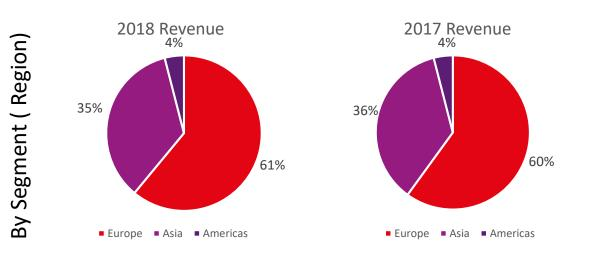
- 2018 proved to be a very tough year with a far more substantial market downturn than expected.
- Substantial cost reductions and new client intakes were not sufficient to off-set the decline.
- We concluded our exit from the Australian Market through a management buy-out.
- The divestment of our Immigration business, to strengthen our capital structure, was ultimately not successful.
- We established a new funding agreement with Proventus as our finance partner.
- Operating result from the continuing Moving and Relocation Business was a loss of EUR 1m.
- Balance sheet clean-up through impairment of goodwill, combined with Australia loss and balance sheet clean-up impacted the result with EUR 55m non recurring costs.
- We are undertaking a substantial restructuring project, with phase 1 already completed during Q1, delivering sizeable cost savings.

### **2018 PERFORMANCE** AFFECTED BY AUSTRALIA AND IMPAIRMENTS

EURm	2018	2017	10.2% decline in revenue in loca
Revenue	214.2	248.6	- currencies for the Continuing Moving & Relocation business
EBITDA before special items	-1.0	10.4	
Special items	-2.6	13.1	Continued decline in revenue,
Reported EBITDA	-3.6	23.5	countered in part by significant cos
Depreciation, amortisation & impair.	-46.7	-3.7	
Operating profit (EBIT)	-50.3	-19.8	2017 included non-recurring gair
Share of profit in associates	0.0	0.2	on selling Records Management various countries in Asia
Financials, net	-3.1	-1.1	
Income tax	-2.6	-7.3	Full impairment provision related
Discontinued Operations (Aus)	-13.9	-7.3	immaterial assets arising from Interdean acquisition
Net profit/loss	-69.9	4.3	

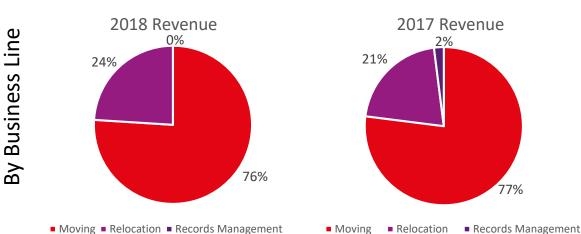
Copyright © Santa Fe Relocation

## FULL YEAR PERFORMANCE BY REGION AND BUSINESS LINE





- Europe remains our most important Sales region.
- Asia-based corporates increasingly active in the market for mobility solutions.
- Strengthened proposition in Americas had no significant impact within year 2018



- Relocation Services growing in importance – in line with strategy.
- Relocation services constituted 24% of total revenue in 2018 (21% in 2017)

# **Q4 PERFORMANCE**

Today 15:22

Dear Buana,

Our immigration specialists are here to assist with your **visa**, **work permit** and **residence permit** in preparation for your move to Dubai.

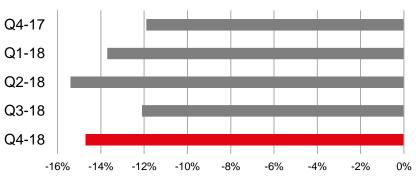
Aasir Mwangi Immigration Consultant

## **Q4 HIGHLIGHTS**

- Continued challenging market conditions in Q4, mainly with respect to Moving Services.
- Relocation Services decline is due to a technical reclassification of pass thru cost.
- Became close 2<sup>nd</sup> in important tenders.
- US homesale partnership with Fidelity now in operation with first transactions.
- Australia business sold in Management Buy-Out on 21 Dec.



Revenue growth - Continuing Moving & Relocation businesses



#### Growth rates stated in local currencies



**Moving Services** 



**Relocation Services** 

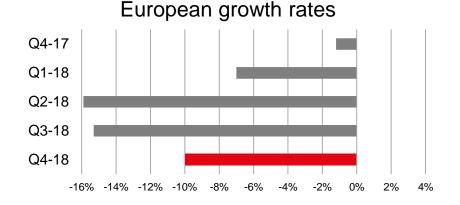


**Records Management** 

### Q4 PERFORMANCE EUROPE

Growth rates stated in local currencies

- 10.0% revenue decline overall
  - 12.6% decline in Moving Services
  - 3.4% decline in Relocation Services
  - UK main contributor to the decline (67%), but other main European markets also showing signs of weakness in Q4.
- EBITDA of EUR -0.9m (1.0m)
  - Impact from lower revenue in mainly UK combined with margin pressure in Benelux.





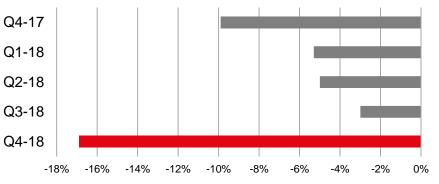


### Q4 PERFORMANCE ASIA

Growth rates stated in local currencies

- 16.9% revenue decline for continuing Moving & Relocation business
  - Drop of 17.2% in Moving Services
  - Decline driven by lower activity levels from corporate clients, which was quite wide-spread across the region.
  - Relocation Services up by 5.4% when adjusted for pass thru cost correction
  - New contracts drove the relocation growth
- EBITDA EUR -0.2m (2.0m)
  - Lower revenue from Moving Services and divested RM business

#### Asian growth rates - Continuing Moving & Relocation businesses





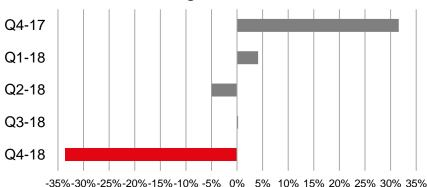


### Q4 PERFORMANCE AMERICAS

Growth rates stated in local currencies

- 33.6% revenue decline
  - Loss of clients, with new business secured locally not being sufficient to substitute.
- EBITDA of EUR -0.2m (0.3m)
  - Impact of reduced revenue, combined with cost of additional sales resources to drive growth in this key market.





#### Americas growth rates



# FINANCIAL

#### Today 15:22

#### Dear Takashi,

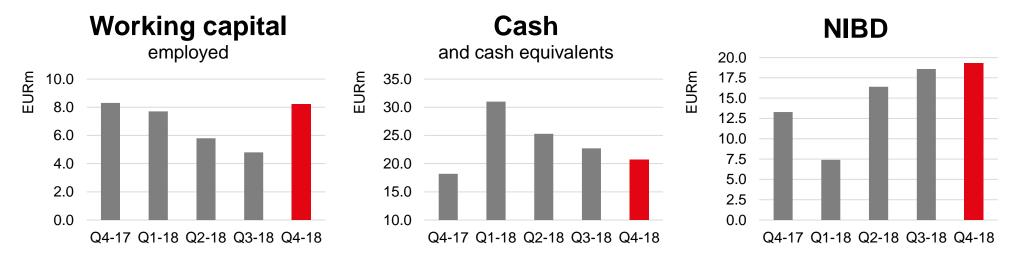
We'd like to remind you that your **virtual survey** will take place tomorrow at **13:00**.

Katharina Müller Global Mobility Specialist

### **NIBD INCREASED SLIGHTLY DURING Q4** (ALL AMOUNTS FOR CONTINUING BUSINESS)



- Working capital employed reached EUR 8.3m, unchanged compared to end of 2017. The targeted reduction in overdue receivables has only partially been achieved and remains a focus area.
- NIBD increased slightly during Q4.



### **KEY FINANCIAL FIGURES**

EURm	2018	2017	_
Total Assets	128.0	211.8	
Working Capital Employed	8.3	7.1	
Cash & cash equivalents	20.7	18.9	
Net Interest Bearing Debt, end of period	19.3	12.8	
SFG's share of equity	20.2	83.5	
Invested Capital	34.5	90.6	
Return on average invested capital (%)	-80.4	23.3	
Cash Flow from operating activities	-14.9	-8.3	
Cash Flow from investing activities	14.0	4.6	

Impairment of goodwill and other intangible assets of EUR 41.6m

Lower than expected earnings, higher interest cost and significant taxation of Records Management disposal gain

Proceeds of EUR 16.2m from the Records Management divestments, offset by investment in Core Technology

nake it e

Page 14 of 20

## AMENDED FINANCING AGREEMENT



- Final maturity date 1 April 2020 for total amount EUR 38m
- Financial maintenance covenants added normal covenants
- Undertaking restructuring projects to substantially reduce cost levels
- Agreement to explore avenues to further strengthen the capital structure during 2019

# RESTRUCTURING OF THE BUSINESS

Today 15:22

#### Dear Chloe,

We're pleased to inform you that your dog Hercules has arrived safely in **Australia** and is now undergoing the relevant **health checks** at the airport.

Zikri Tengku Global Mobility Specialist

## **RESPONDING TO THE MARKET CONTRACTION**



### Adapting Cost Structures:

- Expectation of a continuously declining corporate moving market ~10% decline
- Consolidation of warehouse operations in Europe, 4 locations closed down
- Phase 1 of further restructuring involving 50 positions implemented during Q1, generating annualised savings of EUR 3m
- Phase 2 efficiencies being designed for implementation during Q2 and Q3

### **Driving Margins and Revenue:**

- Growth focus on Immigration, Relocation Management and Consumer Business
- Shipment Protection and Storage optimisation to further strengthen margins
- Continued investment in our Relocation Management Business in USA

# OUTLOOK

#### Today 15:22

#### Dear Amihan,

We're pleased to advise that your belongings have arrived safely at the Port of Shanghai. As soon as they have cleared **customs**, we will confirm the day of delivery.

**Bojidar Andonov** Global Mobility Specialist

## **OUTLOOK FOR 2019**



- Declining global market for corporate relocations
- Expecting the Corporate moving market to decline 10-15%
- Growth in target segments Immigration, Relocation Management and Consumers
- Adoption of IFRS16 as of 1 January 2019 will have an estimated positive impact of EUR 9m on reported EBITDA, as operating leases for our warehouses and offices are being capitalised in the financial reporting.
- We are embarking on a major restructuring programme, which will have a significant impact on revenue and EBITDA for the year.
- An Outlook for the year will be communicated once this restructuring programme is well into implementation, and we have a clearer expectation for the year.

# QUESTIONS

Ĩīlīlī,

#### Today 15:22

#### Dear Alyona,

Welcome to your new home. We're pleased to confirm that our crew have successfully delivered and unpacked all of your belongings. We hope that you and your family enjoy the new adventure.

Nicole Walker Global Mobility Consultant

### ADDITIONAL INFORMATION

Today 15:22

#### Dear Arjun,

Now that your relocation is complete, we'd be grateful if you could take a moment to reflect on your relocation journey with us. Please **Click here** to complete a short evaluation of our services.

Roberta Corleone Global Mobility Consultant

Martin Thaysen Group CEO T. +44 (0) 20 3691 8300 M: +44 (0) 7741 312 430 Martin.Thaysen @santaferelo.com Christian Møller Laursen Group CFO T. +44 (0) 2089 632 514 M: +44 (0) 7771 553 623 Christian.Laursen @santaferelo.com Jesper Dahlsgaard Group Finance Director T. +45 3525 4300 M: +45 6060 6365 Jesper.Dahlsgaard @santaferelo.com

santaferelo.com



# We enable people and organisations to work, live and thrive in new places around the world.

Our mission is to deliver exceptional relocation experiences for our customers.

Human and Digital. Consistent and Compliant. Global and Local.

#### The experience is enriched by the integrity, drive, quality and passion of our people.

We are a global mobility company. We cover the entire relocation journey, from moving, destination services, immigration, through to full assignment management solutions.

We make it easy.